SINGLE ROW SIDE ENTRY HEADER



2504 SERIES. 2.50 mm. (0.098") Pitch.

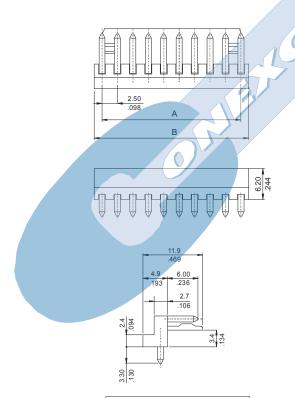
General Features

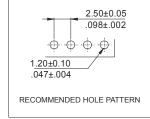
- Available in 2 through 16 circuits
- Mates with 2.50 mm. pitch crimp housing 2430 series
- Tin plated 0.64 mm. square pin
- Polarised with locking ramp

Materials

- Insulator: Nylon 6/6 UL 94 V-0
- Terminal: Tin plated brass
- Operating temperature. -25°C to +85°C
- RoHS compliant

Dimensional Information






Electrical Features

- Voltage Rating: < 250 V
- Current Rating: < 3 A
- Contact resistance: < 20 mΩ
- Dielectric withstanding voltage: 1000 V AC/minute
- Insulation resistance: >1000 $M\Omega$

Mechanical Features

- Pin retention force to insulator: > 1.00 Kgf
- Durability: 25 cycles



- 1. Connector Serie
- 3. (XX) Number of circuits
- Available in 2 through 20 circuits

Dimensions: (in mm.)

 $A = 2.50 \times (XX^*-1)$ $B = 2.50 \times (XX^*)$

*XX (Number of circuits)

D-XX FULL LINE CATALOGUE