BOARD TO BOARD TOP ENTRY CONNECTOR



2525 SERIES. 2.54 mm (0.100") pitch.

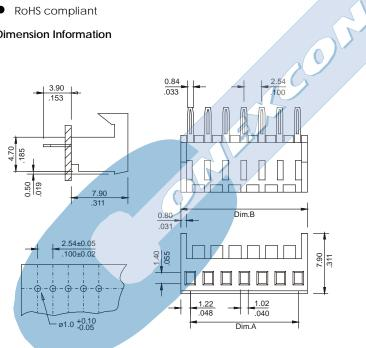
General Features

- Available in 2 circuits through 25 circuits
- Mates with pin header 2.54 mm
- Accept 0.64 mm. square pin
- Flex contact PCB female terminal

Materials

- Insulator: Nylon 66 UL 94 V-0
- Contact: Tin plated phosphor bronze
- Operating temperature: -25°C to +85°C
- RoHS compliant

Dimension Information




RECOMMENDED HOLE PATTERN

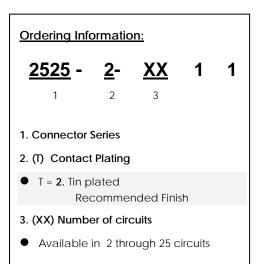
Electrical Features

- Voltage rating: < 250V
- Current rating: < 3 A
- Contact resistance: < 20 m Ω
- Dielectric withstanding voltage: 800 V AC/minute •
- Insulation resistance: >1000 M Ω •

Mechanical Features

- Contact retention force to insulator: > 1.00 Kgf
- Durability: 50 cycles





Dimensions: (In mm.)

 $A = 2.54 \text{ x} (XX^*-1)$ B = 2.54 x (XX)

* XX (Number of circuits)