SINGLE ROW RIGHT ANGLE SMT SOCKET



2577 SERIES. 2.54 mm. (0.100") pitch.

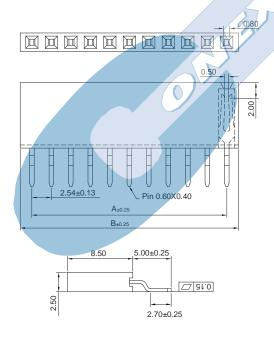
General Features

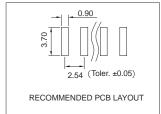
- Available in 2 through 40 circuits
- Mates with pin header 2.54 mm pitch 2556, 2549, 2548, 2590, 2567, 2542, 2589 and 2578 series
- Accept 0.64 square pin
- U contact with different plating

Materials

- Insulator: Hight temperature thermoplastic UL 94 V-0
- Contact: Phosphor bronze
- Operating temperature: -40°C to +105°C
- RoHS compliant

Dimension Information






Electrical Features

- Voltage rating: < 250V
- Current rating: < 3 A
- Contact resistance: < 20 mΩ
- Dielectric withstanding voltage: 600 V AC/minute
- Insulation resistance: >1000 MΩ
- Capacitance: < 2 pF at 1 KHz

Mechanical Features

- Insertion force receptacle/plug: < 0,40 Kgf/pin
- Unmating force receptacle/plug: > 0,03 Kgf/pin
- Contact retention force to housing: > 0,50 Kgf/pin
- Durability: 50 cycles



Ordering Information:

<u>2577</u>- <u>T</u>- <u>XX</u>- <u>1</u>

- 1. Connector Series
- 2. (T) Contact Plating
- T = 2. Tin plated
- T = 3. Gold flash over nickel
 Recommended Finish
- $T = 5.15\mu''$ gold over nickel
- $T = 6.30\mu''$ gold over nickel
- T = 13. Sel. gold flash over nickel overall
- $T = 15.15\mu$ " sel. gold over nickel overall
- T = **16.** 30µ" sel. gold over nickel overall
- 3. (XX) Number of circuits
- Available in 2 through 40 circuits
- 4. (E) Packing Options
- E = 1. Tube + Pad
- E = 2. Reel

Dimensions: (In mm.)

 $\mathbf{A} = 2.54 \text{ x (XX*-1)}$ $\mathbf{B} = 2.54 \text{ x (XX)} + 0.50$

* XX (Number of circuits)

E-XX FULL LINE CATALOGUE