# SINGLE ROW RIGHT ANGLE PIN HEADER



## 7518 SERIES. 7.50/5.00 mm (0.295/0.197") pitch.

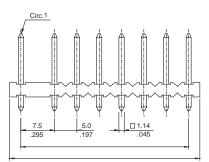
#### **General Features**

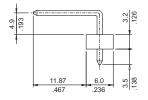
- Available in 2 through 15 circuits
- Mates with wire housing 7500 series
- 1.14 mm. square pin
- With standoff to minimise flux retention
- Consult Sales Office

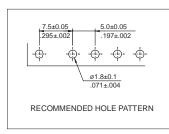
#### Materials

- Insulator: Glass filled Polyester UL 94 V-2
- Contact: brass
- Operating temperature: -40°C to +85°C
- RoHS compliant

### **Dimensional Information**








#### **Electrical Features**

- Voltage rating: < 250V
- Current rating: < 5 A
- Contact resistance: < 20 mΩ
- Dielectric withstanding voltage: 1500 V AC/minute
- Insulation resistance: >1000 MΩ

#### **Mechanical Features**

- Pin retention force to insulator: > 0,50 Kgf
- Durability: 25 cycles



Ordering Information:				
<u>7518</u> -	<u>T</u> -	<u>XX</u> -	<u>1</u>	
1	2	3		
1. Connector Series				
2. (T) Contact Plating				
<ul> <li>T = 2. Tin plated</li> <li>Recommended Finish</li> </ul>				
3. (XX) Number of circuits				
• Available in 2 through 15 circuits				

Dimensions: (In mm.)

 $\mathbf{A} = 5.00 \text{ x } (XX^*-2) + 7.50$  $\mathbf{B} = 5.00 \text{ x } (XX^*) + 2.50$ 

\* XX (Number of circuits)