SINGLE ROW VERTICAL SMT SOCKET



8416 SERIES. 2.54 mm. (0.100") pitch. Machined contact.

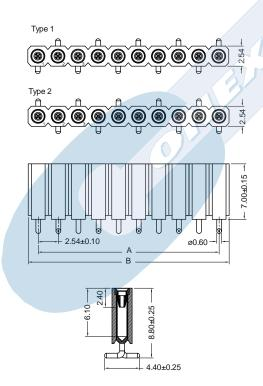
General Features

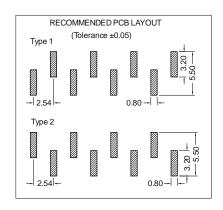
- Available in 2 through 40 circuits
- Mates with 0.64 square pin headers 2.54 mm 2556
 series and with 0.76 mm round pin header 8418 series
- Accept round pin 0.70 to 0.90 mm and sq. pin 0.64 mm
- Different plating options

Materials

- Insulator: PPS black + 30% GF UL 94 V-0
- Contact: Clip (6 fingers): Beryllium copper
- Sleeve: Brass
- Operating temperature. -40°C to +105°C
- RoHS compliant

Dimension Information






Electrical Features

- Voltage rating: < 250V
- Current rating: < 3A
- Contact resistance: < 10 mΩ
- Dielectric withstanding Voltage: 1000 V AC/minute
- Insulation resistance: >1000 MΩ

Mechanical Features

- Insertion force per pin: < 0.20 Kgf (round pin 0.43 mm)
- Withdrawal force per pin: > 0.03 Kgf (round pin 0.43 mm)
- Durability: 500 Cycles



Ordering Information:

- 1. Connector Series
- 2. (T) Contact Plating
- T = 13. Selec. gold flash over 30-50μ" Ni overall Recommended Finish
- T = **15**. 15µ" selec. gold over 30-50µ" Ni overall
- T = **16**. 30μ" selec. gold over 30-50μ" Ni overall
- 3. (XX) Number of circuits
- Available in 2 through 40 circuits
- 4. (P) Connector Type
- **P** = **1**. Type 1
- **P** = **2**. Type 2

Dimensions: (In mm.)

 $\mathbf{A} = 2.54 \text{ x } (XX^*-1)$ $\mathbf{B} = 2.54 \text{ x } (XX^*)+0.40$

* XX (Number of circuits)

A-XX FULL LINE CATALOGUE